Original Article

Effectiveness of low-dose diuretics for blood pressure reduction to optimal values in prehypertension: a randomized clinical trial

Flávio D. Fuchs^a, Sandra C. Fuchs^a, Carlos E. Poli-de-Figueiredo^b, José A. Figueiredo Neto^c, Luiz César N. Scala^d, José F. Vilela-Martin^e, Leila B. Moreira^a, Hilton Chaves^f, Marco Mota Gomes^g, Marcos R. de Sousa^h, Ricardo Pereira e Silvaⁱ, Iran Castro^j, Evandro José Cesarino¹, Ana Luiza Lima Sousa^m, João Guilherme Alvesⁿ, André Avelino Steffens^o, Andréa Araujo Brandão^p, Luiz Aparecido Bortolotto^q, Abrahão Afiune Neto^r, Antônio C. Nóbrega^s, Roberto Silva Franco^t, Dario C. Sobral Filho^u, Fernando Nobre^v, Rosane Schlatter^a, Miguel Gus^a, Caroline Nespolo De David^a, Leticia Rafaelli^a, Guilhermo Prates Sesin^a, Otávio Berwanger^y, and Paul K. Whelton^x

Background: To determine the effectiveness of low-dose diuretic therapy to achieve an optimal level of blood pressure (BP) in adults with prehypertension.

Methods: The PREVER-prevention trial was a randomized, parallel, double-blinded, placebo-controlled trial, with 18 months of follow-up, conducted at 21 academic medical centers in Brazil. Of 1772 individuals evaluated for eligibility, 730 volunteers with prehypertension who were aged 30–70 years, and who did not reach optimal blood pressure after 3 months of lifestyle intervention, were randomized to a fixed association of chlorthalidone 12.5 mg and amiloride 2.5 mg or placebo once a day. The main outcomes were the percentage of participants who achieved an optimal level of BP.

Results: A total of 372 participants were randomly allocated to diuretics and 358 to placebo. After 18 months of treatment, optimal BP was noted in 25.6% of the diuretic group and 19.3% in the placebo group (P < 0.05). The mean net reduction in SBP and DBP for the diuretic group compared with placebo was 2.8 mmHg (95% CI 1.1 to 4.5) and 1.1 mmHg (95% CI -0.09 to 2.4), respectively. Most participants in the active treatment group (74.5%) and in the placebo group (80.7%) continued to have BP in the prehypertension range or progressed to hypertension.

Conclusion: Low-dose diuretic therapy increased the probability of individuals with prehypertension to achieve optimal BP but most of those treated continued to have a BP in the prehypertension range or progressed to having overt hypertension.

Keywords: chlorthalidone and amiloride, clinical trials, hypertension, optimal blood pressure, prehypertension

Abbreviations: BP, blood pressure; CVD, cardiovascular disease

INTRODUCTION

D pidemiological studies demonstrate a progressively higher risk of cardiovascular disease (CVD) with increasing levels of SBP and DBP, starting at SBP/ DBP values as low as 115/75 mmHg [1,2]. A variety of nonpharmacological interventions, including lifestyle modifications aimed at changing dietary intake and physical activity, are effective in lowering BP [3] but the benefits are hard to maintain during long-term follow-up [4,5]. Antihypertensive drug therapy not only lowers BP but has been repeatedly shown to reduce the risk of CVD [6]. Some opinion leaders believe that the benefits of antihypertensive drug therapy remain unproven for adults with a SBP/DBP lower than 140/90 mmHg [7–9]. Others have

Received 24 August 2017 Accepted 22 October 2017

J Hypertens 36:933–938 Copyright $\ensuremath{\mathbb{C}}$ 2018 Wolters Kluwer Health, Inc. All rights reserved.

DOI:10.1097/HJH.000000000001624

www.jhypertension.com 933

Copyright © 2018 Wolters Kluwer Health, Inc. All rights reserved.

Journal of Hypertension 2018, 36:933-938

^aDivision of Cardiology, Hospital de Clinicas de Porto Alegre, Universidade Federal do Rio Grande do Sul, ^bFaculdade de Medicina, Hospital São Lucas, PUCRS, Porto Alegre, ^cHospital Universitário, Universidade Federal do Maranhão, São Luis, ^dHospital Universitário Júlio Müller, Universidade Federal de Mato Grosso, Cuiabá, ^eFaculdade de Medicina de São José do Rio Preto e Hospital de Base, São José do Rio Preto, ^fUniversidade Federal de Pernambuco, Recife, ^gHospital do Coração, Maceio, ^hHospital das Clínicas da Universidade Federal de Minas Gerais, Belo Horizonte, ⁱHospital Universitário Walter Cantídio, Universidade Federal do Ceará, Fortaleza, ¹Instituto de Cardiologia, Porto Alegre, Porto Alegre, ¹Faculdade de Ciências Farmacêuticas, USP Ribeirão Preto, Ribeirão Preto, ^mHospital das Clínicas da Universidade Federal de Goiás, Goiania, ⁿInstituto de Medicina Integral Prof. Fernando Figueira, Recife, ^oUniversidade Federal de Pelotas, Pelotas, ^pUniversidade do Estado do Rio de Janeiro, Rio de Janeiro, ^qInstituto do Coração, Faculdade de Medicina, Universidade de São Paulo, São Paulo, ^rHospital do Coração Anis Rassi, Goiania, ^sHospital Universitário Antônio Pedro, Universidade Federal Fluminense, Niteroi, ^tFaculdade de Medicina de Botucatu, Botucatu, ^uHospital Universitário PROCAPE, Recife, ^vFaculdade de Medicina de Ribeirão Preto, USP Ribeirão Preto, Ribeirão Preto, ^yResearch Institute HCor Hospital do Coração, São Paulo, Brazil and ^xDepartment of Epidemiology, Tulane University School of Public Health and Tropical Medicine, New Orleans, Louisiana, USA

Correspondence to Flávio D. Fuchs, MD, PhD, Serviço de Cardiologia, Hospital de Clínicas de Porto Alegre, Universidade Federal do Rio Grande do Sul, Ramiro Barcelos, 2350, Porto Alegre, 90035-903 RS, Brazil. Tel:/fax: +55 51 3359 8420; e-mail: ffuchs@hcpa.edu.br

expressed concern that intensive lowering of BP in patients with hypertension could be harmful because of the J-curve phenomenon [10,11]. However, In the Systolic Blood Pressure Intervention Trial (SPRINT), treatment to a SBP target of 120 mmHg compared with 140 mmHg resulted in a substantial reduction in CVD events and all-cause mortality in adults with hypertension and an increased risk of CVD [12]. The benefits were also noted in those at least 75 years at baseline with the most frailty or slowest gait speed [13]. Pooling estimates in several large meta-analyses (with or without the SPRINT findings) [14-16], as well as BP-lowering in nonhypertensive adults with CVD [17,18], suggest that more intensive treatment to a target of 130 mmHg or less or 120 mmHg is beneficial in adults at high risk for CVD. Canadian [19] and Australian [20] BP management guidelines have incorporated a recommendation for intensive BP reduction in selected patients at high risk for CVD.

In addition to being a risk factor for incidence of hypertension [21,22], prehypertension (SBP 120–139 mmHg or DBP 80–89 mmHg) is also a risk for target-organ damage [23–25] and for CVD [1,2]. Two randomized controlled trials have demonstrated that low-dose antihypertensive drug therapy compared with placebo reduces the incidence of hypertension in adults with a baseline BP in the upper range of prehypertension [26,27]. Recently, the PREVERprevention trial demonstrated that treatment with a low dose of chlorthalidone in combination with a low dose of the potassium-sparing agent amiloride (chlorthalidone– amiloride), compared with placebo, not only reduced the incidence of hypertension in patients with BP within the full range of prehypertension by 44% but significantly improved ECG-estimated left ventricular mass [28].

The rationale for lowering BP to less than 120/80 mmHg is, therefore, coherent and consistent. As far we know, we report the findings of the first clinical trial of drug treatment to optimize BP of individuals with prehypertension without CVD who did not respond adequately to efforts aimed at lifestyle modification.

METHODS

Details of the PREVER-prevention trial have been reported elsewhere [28,29]. The study was a randomized, placebocontrolled, double-blinded clinical trial, conducted at 21 academic medical centers in Brazil. The trial was approved by the Ethics Committee of the participating clinical centers and the study was registered at the clinicaltrials.gov site (NCT00970931).

Participants with prehypertension who were not taking antihypertensive medication were enrolled in the trial. Prior to randomization, study participants received a 3-month lifestyle change intervention, which provided dietary counseling and a recommendation to increase physical activity. Volunteers whose average BP remained within the prehypertension range were randomized to a combination of once daily low-dose (12.5 mg) chlorthalidone with amiloride (2.5 mg) or placebo, in a 1:1 ratio. Follow-up visits were conducted at 3, 6, 9, 12, 15, and 18 months following randomization.

The primary goals of the trial were to investigate the effectiveness of a low-dose diuretic for prevention of

hypertension, to evaluate the safety of the intervention, and to examine its effects on target-organ damage. In this manuscript, we report the percentage of participants allocated to the active treatment and placebo who achieved an optimal level of BP (<120/80 mmHg) during treatment.

BP was measured with a validated automatic electronic device (Microlife BP 3BTO-A; Microlife Corporation, Timóteo, MG, Brazil). An average of six BP measurements (two readings at each of three visits) was used to characterize SBP and DBP at baseline and an average of four BP measurements (two readings at each of two visits) was employed at the end of the trial.

Participants who had abandoned the study for any reason during the follow-up were encouraged to attend their 18th month visit for measurement of BP, recording of a 12-lead ECG, and laboratory measurements.

There was no a priori sample size calculation for this post hoc analysis. A Generalized Estimating Equation (GEE) model was employed to test for the proportion of participants who reached optimal blood pressure by treatment groups during the follow-up, using a binomial probability distribution with an exchangeable correlation matrix structure. Relative risk for optimal blood pressure at 18 months of follow-up was calculated using Poisson regression models with a robust estimator and test of interaction between the intervention groups and each of the prognostic factors, such as sex, self-reported skin color, age (below or 50 years and over), diabetes mellitus, obesity, and BP within the higher and lower range for prehypertension. The Poisson model fit was verified through the goodness of fit (*P* values higher than 0.99 for all tests).

BP distribution curves by treatment group at the final visit were graphically fitted and the means were compared by means of a Student's *t*-test for independent samples. Statistical analyses were carried out using SPSS, version 21.0, (SPSS, Armonk, New York, USA).

RESULTS

The number of individuals screened for the trial, reasons for exclusion and the proportion of those who responded to the lifestyle recommendations were presented in the main trial report [28]. Table 1 displays a selected group of baseline demographic, clinical and laboratory characteristics in the two treatment groups and demonstrates that the measurements were similar in the 372 adults randomized to the chlorthalidone and amiloride combination and the 358 randomized to placebo. During follow-up, 60 participants in the chlorthalidone and amiloride group and 68 in the placebo group discontinued their participation in the study, mostly (n = 70) because of development of hypertension, the main trial outcome.

Figure 1 shows the percentage of participants in the two trial arms, who had an optimal BP at each follow-up visit. Most of the reduction in BP to an optimal value occurred between study entry and the first visit. In subsequent visits, the percentage of patients with an optimal BP remained relatively stable. At the final visit (18th months), 92 (25.6%) participants in the active treatment group and 67 (19.3%) participants in the placebo group had an optimal BP (P < 0.05). The relative benefit for achieving an optimal

TABLE 1. Selected baseline characteristics in the 730 P	REVER-
prevention trial participants	

	Intervention (n = 372)	Placebo (<i>n</i> = 358)
Males	186 (50.0)	179 (50.1)
Age (years)	50 ± 10	50 ± 11
White skin color ^a	195 (52)	206 (58)
Education (years)	11 ± 4	11 ± 4
Body mass index (kg/m ²)	29 ± 5	29 ± 5
SBP (mmHg)	128 ± 7	128 ± 7
DBP (mmHg)	81 ± 6	80 ± 6
Potassium (mg/dl)	4.6 ± 0.7	4.6 ± 0.6
Uric acid (mg/dl)	5 ± 1	5 ± 1
Cholesterol (mg/dl)	193 ± 37	193 ± 41
Creatinine (mg/dl)	0.8 ± 0.2	0.8 ± 0.2
Microalbuminuria (µg/24h)	6.3 ± 5.9	7.0 ± 6.3
Diabetes mellitus ^b (%)	30 (8)	29 (8)
Current smokers	28 (8)	37 (10)
Current consumption of alcohol	227 (61)	206 (58)

Data displayed as number (%) or mean \pm SD.

^aSelf-reported and categorized as white or nonwhite

^bPrevious physician's diagnosis, use of drugs for diabetes, abnormal fasting glucose or glycosilate hemoglobin at the baseline.

level of BP at the end of the trial was 1.33 for the chlorthalidone and amiloride group compared with placebo (33% more). The absolute benefit was 6.3% (6.3 more participants who achieved optimal BP per 100 participants treated with diuretics instead of placebo), corresponding to one participant achieving an optimal level of BP for every 16 participants who were treated with low-dose chlorthalidone–amiloride.

Figure 2 shows that at the 18th month visit, there was a leftward shift in the distribution of SBP and DBP in the participants treated with low-dose diuretic. The mean SBP was reduced from 127.9 to 123.3 mmHg in the active intervention group and from 127.3 to 125.5 mmHg in the placebo group, representing a difference in SBP reduction between the two treatment groups of 2.8 (95% CI 1.1 to 4.5) mmHg (P=0.001). The corresponding values for DBP were 80.3–77.9 and 79.8 to 78.5 mmHg, a between-group difference of 1.1 mmHg (95% CI – 0.09 to 2.4; P=0.07). Despite a significant reduction in incidence of hypertension (11.7% in the diuretic arm versus 19.5% in the placebo arm) and an increased percentage of participants with an optimal

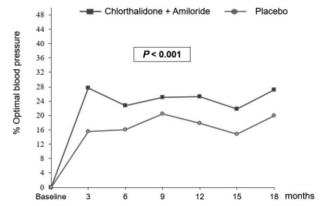


FIGURE 1 Percentage of participants with optimal blood pressure (SBP/DBP <120/ 80 mmHg) at baseline and during follow-up in those randomized to chlorthalidone and amiloride or placebo.

BP in the diuretic compared with the placebo arm, BP in most participants remained within the prehypertension range or progressed to hypertension during follow-up: 74.5% of participants of the active treatment arm and 80.7% in the placebo arm.

Figure 3 shows the risk ratios for achievement of optimal BP in the two treatment groups, stratified by several conditions of interest. There was no evidence of a significant modification of treatment effect in any of the six subgroups.

DISCUSSION

In this study, treatment with low-dose chlorthalidone with amiloride during 18 months of follow-up resulted in an optimal level of BP in about 33% more participants than in those who received placebo. The corresponding absolute benefit was 6.3%, suggesting that one participant with prehypertension would be expected to achieve an optimal level of BP for every 16 who were treated with low-dose chlorthalidone–amiloride.

The PREVER-prevention trial was primarily designed to investigate the efficacy of low-dose diuretic for prevention of hypertension and target organ damage in adults with prehypertension [28]. The SPRINT results [12], corroborated by several meta-analyses [14–16] suggest that SBP should be reduced to less than 120–130 mmHg in patients with

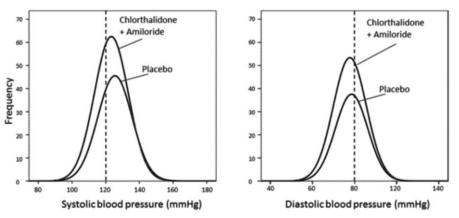


FIGURE 2 Distribution of blood pressure after 18 months of follow-up in patients allocated to the active intervention or placebo.

Journal of Hypertension

www.jhypertension.com 935

Copyright © 2018 Wolters Kluwer Health, Inc. All rights reserved.

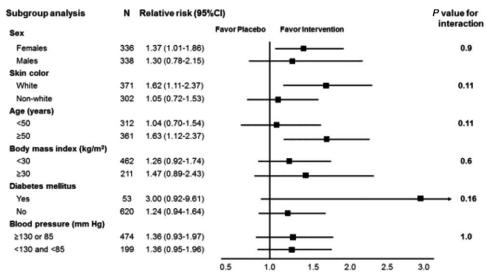


FIGURE 3 Risk ratios for achievement of optimal BP in the two treatment groups, stratified by six subgroups of special interest.

hypertension who are at high risk for CVD. Although direct evidence is lacking, risk estimation and meta-regression of clinical trial experience suggests the corresponding goal for DBP is less than 80 mmHg [30,31]. By analogy, individuals with prehypertension, who do not respond to recommendations for modification of lifestyle, may benefit from drug treatment to reach a SBP/DBP below 120–130/80 mmHg.

The PREVER-prevention trial is one of three intervention studies to demonstrate that low-dose antihypertensive drug therapy is effective in reducing the risk of progressing to hypertension. It is the first to demonstrate benefit for a subclinical marker of CVD (left ventricular mass) and to report the effect of the intervention in normalizing BP. The size of benefit was substantial both for prevention of incident hypertension and achievement of an optimal level of BP. If applied to the general population, the leftward shift of BP demonstrated in the PREVER-prevention trial would be expected to result in an approximately 6% reduction in the risk of coronary heart disease and 15% reduction in the risk of stroke and transient ischemic attack [32]. As far we know, this is the first study to report the effectiveness of drug treatment to reduce blood pressure to optimal values in adults with prehypertension.

Nonetheless, approximately 75% of the participants in the active treatment group continued to have a BP within the prehypertension range. The dilemma of whether or not to initiate antihypertensive drug therapy in adults with prehypertension has to be broadened to a question of whether such therapy should be more intensive in those who fail to achieve an optimal level of BP with low-dose BP-lowering medication. Potentially, the question of whether it is better to employ a lower or higher dosage of antihypertensive drug therapy in adults with prehypertension could be tested in a randomized controlled clinical trial. However, the relatively low absolute incidence of CVD that would be expected in individuals with prehypertension during the usual length of follow up in event-based trials would result in a relatively large sample size. Assuming a 10 mmHg SBP difference in treatment effect, approximately

8000 participants, with a mean SBP of 130 mmHg and an average 10-year CVD risk of at least 5%, would be needed to test the efficacy of a higher versus lower dosage of BP-lowering medication in achieving a 30% reduction in the incidence of major cardiovascular events in 10 years.

In the face of the known risks of prehypertension, and the demonstrated benefits of treatment, a decision to treat prehypertension with low-dose drug therapy in adults who fail to respond adequately to nonpharmacological interventions, and to increase the dose of the antihypertensive drug in those who fail to achieve an optimal level of BP on lower dose therapy, may be justifiable. Further trials designed to investigate the effects of different doses of diuretics, or of combination drug therapy, in individuals who do not achieve an optimal level of BP would be helpful.

A limitation of this report is the post hoc nature of the analysis. However, the fact that the study question complements the original investigation suggests that this is a minor limitation. The relatively large sample size and duration of the trial, the fact that assessment of BP was an integral part of the original design, and the careful planning and conduct of the study are strengths of the PREVER-prevention trial.

In conclusion, use of a fixed combination of low-dose chlorthalidone and amiloride in adults with prehypertension increased the probability of having an optimal level of BP by approximately 33%. However, the large majority of those assigned to active therapy continued to have a BP in the prehypertensive range or progressed to hypertension. Our findings suggest that a higher dose of antihypertensive drug therapy may be desirable in the large number of adults with prehypertension who fail to achieve an optimal level of BP following initiation of nonpharmacological and lowdose active drug therapy.

ACKNOWLEDGEMENTS

The researchers of the PREVER Study would like to thank the administrative personnel of the Hospital de Clínicas of Porto Alegre for their support to the conduction of the study.

Funding: The Ministry of Health, Division of Science and Technology (DECIT), and Ministry of Science and Technology, Brazilian Innovation Agency (FINEP) (number 01080606/01), National Counsel of Technological and Scientific Development (CNPq), Brazil, National Institute of Health Technology Assessment (IATS), and Hospital de Clinicas de Porto Alegre (FIPE-GPPG: 08621), RS, Brazil sponsored the PREVER PREVENTION trial. The sponsors had no participation in the design and conduct of the study; collection, management, analysis, and interpretation of the data; and preparation, review, or approval of the manuscript.

Clinical Trial Registration: ClinicalTrials.gov, number: NCT00970931 (https://clinicaltrials.gov/ct2/show/NCT 00970931) and REBEC, number: RBR-74rr6s (http://www. ensaiosclinicos.gov.br/rg/RBR-74rr6s/).

Sources of Funding: This study was funded by grants from the Department of Science and Technology (DECIT), Health Ministry; National Council of Research (CNPq) and Agency for Funding of Studies and Projects (FINEP), Science and Technology Ministry; Funding of Incentive to Research (FIPE), Hospital de Clínicas de Porto Alegre, all in Brazil. The sponsors had no participation in the design and conduct of the study, preparation and approval of the manuscript.

Conflicts of interest

There are no conflicts of interest.

REFERENCES

- 1. Lewington S, Clarke R, Qizilbash N, Peto R, Collins R. Age-specific relevance of usual blood pressure to vascular mortality: a meta-analysis of individual data for one million adults in 61 prospective studies. *Lancet* 2002; 360:1903–1913.
- Rapsomaniki E, Timmis A, George J, Pujades-Rodriguez M, Shah AD, Denaxas S, *et al.* Blood pressure and incidence of twelve cardiovascular diseases: lifetime risks, healthy life-years lost, and agespecific associations in 1.25 million people. *Lancet* 2014; 383: 1899–1911.
- Whelton PK, He J, Appel IJ, Cutler JA, Havas S, Kotchen TA, *et al.*, National High Blood Pressure Education Program Coordinating Committee. Primary prevention of hypertension: clinical and public health advisory from The National High Blood Pressure Education Program. *JAMA* 2002; 288:1882–1888.
- Whelton PK, Appel LJ, Espeland MA, Applegate WB, Ettinger WH Jr, Kostis JB, *et al.* Sodium reduction and weight loss in the treatment of hypertension in older persons: a randomized controlled trial of nonpharmacologic interventions in the elderly (TONE). TONE Collaborative Research Group. *JAMA* 1998; 279:839–846.
- Hypertension Prevention Collaborative Research Group. Effects of weight loss and sodium reduction intervention on blood pressure and hypertension incidence in overweight people with high-normal blood pressure. The Trials of Hypertension Prevention, phase II. The Trials of Hypertension Prevention Collaborative Research Group. *Arch Intern Med* 1997; 157:657–667.
- Thomopoulos C, Parati G, Zanchetti A. Effects of blood pressure lowering on outcome incidence in hypertension. 1. Overview, metaanalyses, and meta-regression analyses of randomized trials. *J Hypertens* 2014; 32:2285–2295.
- ESH/ESC Task Force for the Management of Arterial Hypertension. 2013 Practice guidelines for the management of arterial hypertension of the European Society of Hypertension (ESH) and the European Society of Cardiology (ESC): ESH/ESC Task Force for the Management of Arterial Hypertension. J Hypertens 2013; 31:1925–1938.

- James PA, Oparil S, Carter BL, Cushman WC, Dennison-Himmelfarb C, Handler J, *et al.* 2014 evidence-based guideline for the management of high blood pressure in adults: report from the panel members appointed to the Eighth Joint National Committee (JNC 8). *JAMA* 2014; 311:507–520.
- 9. Qaseem A, Wilt TJ, Rich R, Humphrey LL, Frost J, Forciea MA. Clinical Guidelines Committee of the American College of Physicians and the Commission on Health of the Public and Science of the American Academy of Family Physicians. Pharmacologic treatment of hypertension in adults aged 60 years or older to higher versus lower blood pressure targets: a clinical practice guideline from the American College of Physicians and the American Academy of Family Physicians. *Ann Intern Med* 2017; 166:430–437.
- Kang YY, Wang JG. The J-curve phenomenon in hypertension. *Pulse* (*Basel*) 2016; 4:49–60.
- Sim JJ, Shi J, Kovesdy CP, Kalantar-Zadeh K, Jacobsen SJ. Impact of achieved blood pressures on mortality risk and end-stage renal disease among a large, diverse hypertension population. *J Am Coll Cardiol* 2014; 64:588–597.
- SPRINT Research GroupWright JT Jr, Williamson JD, Whelton PK, Snyder JK, Sink KM, Rocco MV, *et al.* A randomized trial of intensive versus standard blood-pressure control. *N Engl J Med* 2015; 373: 2103–2116.
- 13. Williamson JD, Supiano MA, Applegate WB, Berlowitz DR, Campbell RC, Chertow GM, *et al.* Intensive vs standard blood pressure control and cardiovascular disease outcomes in adults aged ≥75 Years: a randomized clinical trial. *JAMA* 2016; 315:2673–2682.
- Ettehad D, Emdin CA, Kiran A, Anderson SG, Callender T, Emberson J, et al. Blood pressure lowering for prevention of cardiovascular disease and death: a systematic review and meta-analysis. *Lancet* 2016; 387: 957–967.
- 15. Xie X, Atkins E, Lv J, Bennett A, Neal B, Ninomiya T, *et al.* Effects of intensive BP lowering on cardiovascular and renal outcomes: updated systematic review and meta-analysis. *Lancet* 2016; 387: 435–443.
- Bundy JD, Li C, Stuchlik P, Bu X, Kelly TN, Mills KT, *et al.* Systolic blood pressure reduction and risk of cardiovascular disease and mortality. *JAMA Cardiol* 2017; 2:775–781.
- Fuchs FD. Blood pressure-lowering drugs: essential therapy for some patients with normal BP. *Expert Rev Cardiovasc Ther* 2004; 2:771–775.
- Thompson AM, Hu T, Eshelbrenner CL, Reynolds K, He J, Bazzano LA. Antihypertensive treatment and secondary prevention of cardiovascular disease events among persons without hypertension: a metaanalysis. *JAMA* 2011; 305:913–922.
- Leung AA, Nerenberg K, Daskalopoulou SS, McBrien K, Zarnke KB, Dasgupta K, *et al.* Hypertension Canada's 2016 Canadian Hypertension Education Program Guidelines for blood pressure measurement, diagnosis, assessment of risk, prevention, and treatment of hypertension. *Can J Cardiol* 2016; 32:569–588.
- Gabb GM, Mangoni AA, Anderson CS, Cowley D, Dowden JS, Golledge J, et al. Guideline for the diagnosis and management of hypertension in adults – 2016. Med J Aust 2016; 205:85–89.
- Moreira LB, Fuchs SC, Wiehe M, Gus M, Moraes RS, Fuchs FD. Incidence of hypertension in Porto Alegre, Brazil: a population-based study. *J Hum Hypertens* 2008; 22:48–50.
- Kurioka S, Horie S, Inoue A, Mafune K, Tsuda Y, Otsuji Y. Risk of progression to hypertension in nonhypertensive Japanese workers aged 20–64 years. *J Hypertens* 2014; 32:236–244.
- Markus MR, Stritzke J, Lieb W, Mayer B, Luchner A, Döring A, *et al.* Implications of persistent prehypertension for ageing-related changes in left ventricular geometry and function: the MONICA/KORA Augsburg study. *J Hypertens* 2008; 26:2040–2049.
- 24. Kanno A, Kikuya M, Ohkubo T, Hashimoto T, Satoh M, Hirose T, et al. Prehypertension as a significant predictor of chronic kidney disease in a general population: the Ohasama Study Nephrol. *Dial Transplant* 2012; 27:3218–3223.
- Santos AB, Gupta DK, Bello NA, Gori M, Claggett B, Fuchs FD, et al. Prehypertension is associated with abnormalities of cardiac structure and function in the atherosclerosis risk in communities study. Am J Hypertens 2016; 29:568–574.
- Julius S, Nesbitt SD, Egan BM, Weber MA, Michelson EL, Kaciroti N, et al. Feasibility of treating prehypertension with an angiotensinreceptor blocker. N Engl J Med 2006; 354:1685–1697.

Journal of Hypertension

www.jhypertension.com 937

Copyright © 2018 Wolters Kluwer Health, Inc. All rights reserved.

Fuchs et al.

- Lüders S, Schrader J, Berger J, Unger T, Zidek W, Böhm M, et al., PHARAO Study Group. The PHARAO study: prevention of hypertension with the angiotensin-converting enzyme inhibitor ramipril in patients with highnormal BP – a prospective, randomized, controlled prevention trial of the German Hypertension League. J Hypertens 2008; 26:1487–1496.
- Fuchs SC, Poli-de-Figueiredo Carlos E, Figueiredo-Neto JA, Scala LC, Whelton PK, Mosele F, *et al.* Effectiveness of chlorthalidone plus amiloride for the prevention of hypertension: The PREVER-prevention Randomized Clinical Trial. *J Am Heart Assoc* 2016; 5:e004248.
- Fuchs FD, Fuchs SC, Moreira LB, Gus M, Nóbrega AC, Poli-de-Figueiredo CE, et al. Prevention of hypertension in patients with prehypertension: protocol for the PREVER-prevention trial. Trials 2011; 12:65.
- 30. Thomopoulos C, Parati G, Zanchetti A. Effects of blood pressure lowering on outcome incidence in hypertension: 7. Effects of more vs. less intensive blood pressure lowering and different achieved blood pressure levels - updated overview and meta-analyses of randomized trials. *J Hypertens* 2016; 34:613–622.
- Law MR, Morris JK, Wald NJ. Use of blood pressure lowering drugs in the prevention of cardiovascular disease: meta-analysis of 147 randomised trials in the context of expectations from prospective epidemiological studies. *BMJ* 2009; 338:b1665.
- 32. Cook NR, Cohen J, Hebert PR, Taylor JO, Hennekens CH. Implications of small reductions in diastolic blood pressure for primary prevention. *Arch Intern Med* 1995; 155:701–709.